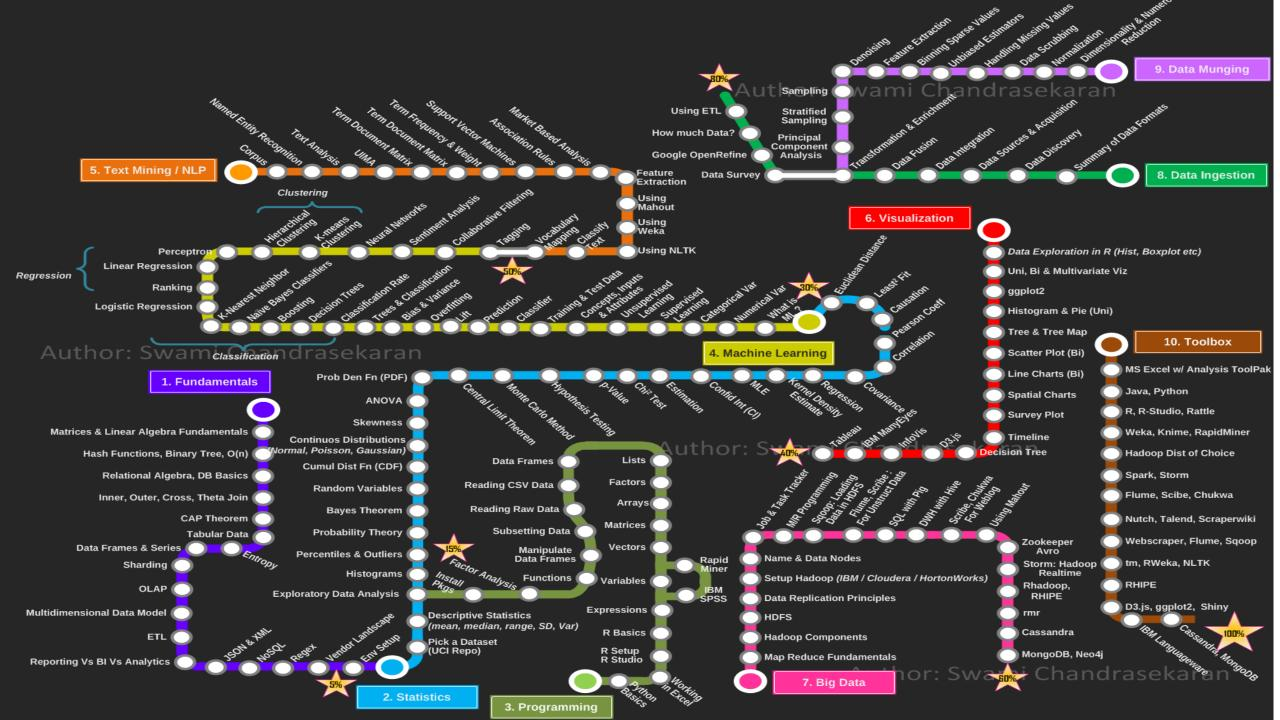
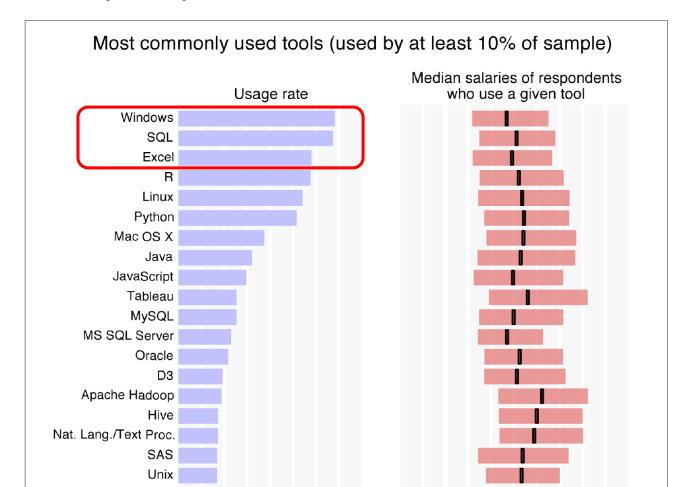
## Data Science

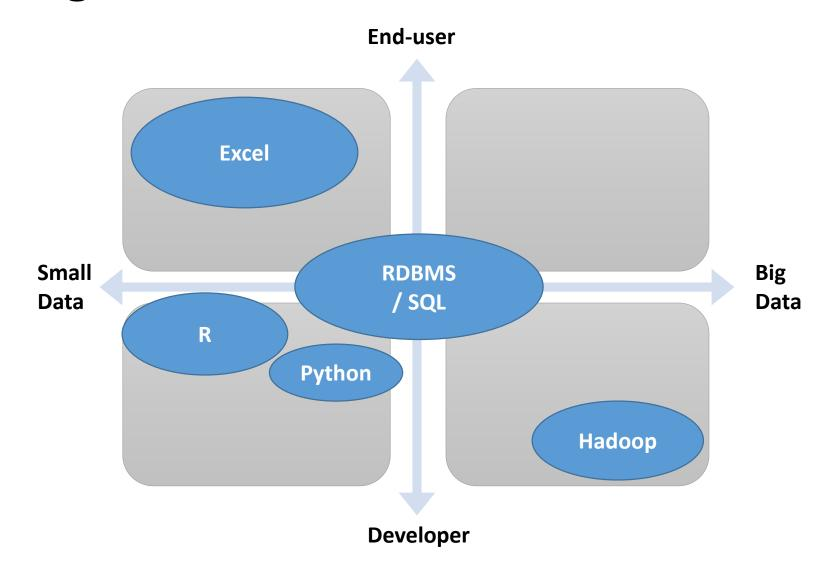


# Data Science Tool Usage Survey (2014/O'Rielly)

• Still dominated by simple tools...

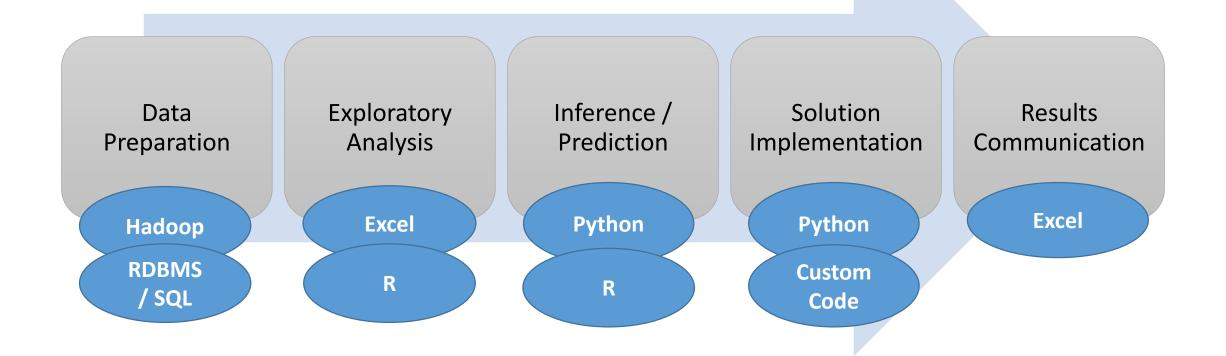


## Choosing Tools for Data Science



## Chaining Tools for Data Science

• Use the right toolset in different stages



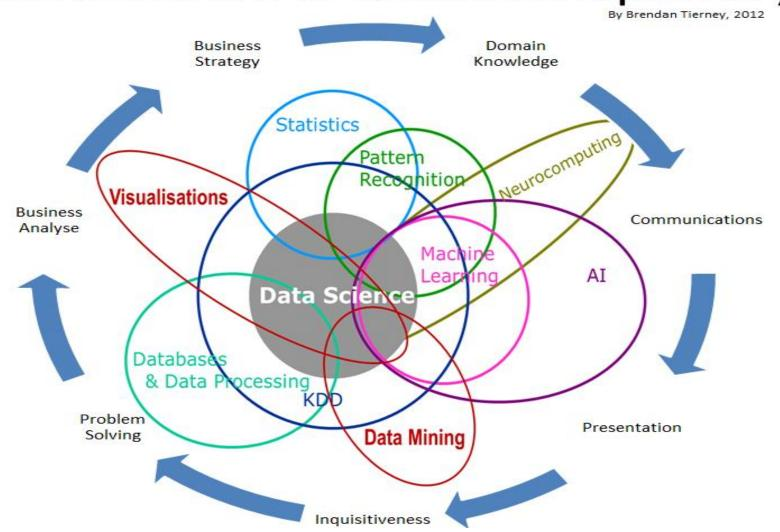
#### What is Data Science?

- An area that manages, manipulates, extracts, and interprets knowledge from tremendous amount of data
- Data science (DS) is a multidisciplinary field of study with goal to address the challenges in big data
- Data science principles apply to all data big and small

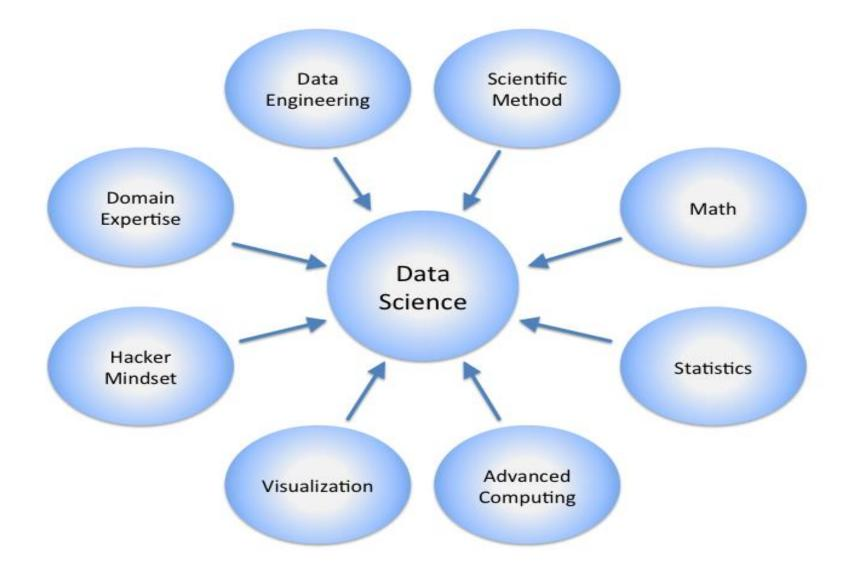
#### What is Data Science?

- Theories and techniques from many fields and disciplines are used to investigate and analyze a large amount of data to help decision makers in many industries such as science, engineering, economics, politics, finance, and education
  - Computer Science
    - Pattern recognition, visualization, data warehousing, High performance computing, Databases, Al
  - Mathematics
    - Mathematical Modeling
  - Statistics
    - Statistical and Stochastic modeling, Probability.

#### Data Science Is Multidisciplinary

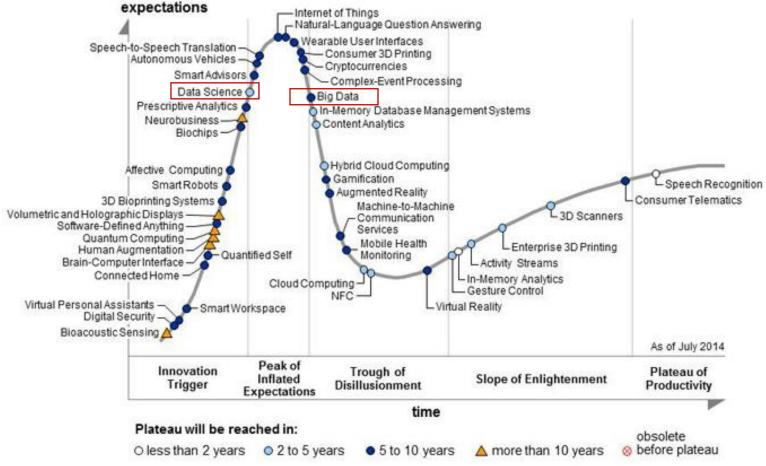


### Data Science



## Why is it sexy?

Gartner's



#### Data Scientists

- Data Scientist
  - The Sexiest Job of the 21st Century
- They find stories, extract knowledge. They are not reporters



#### Data Scientists

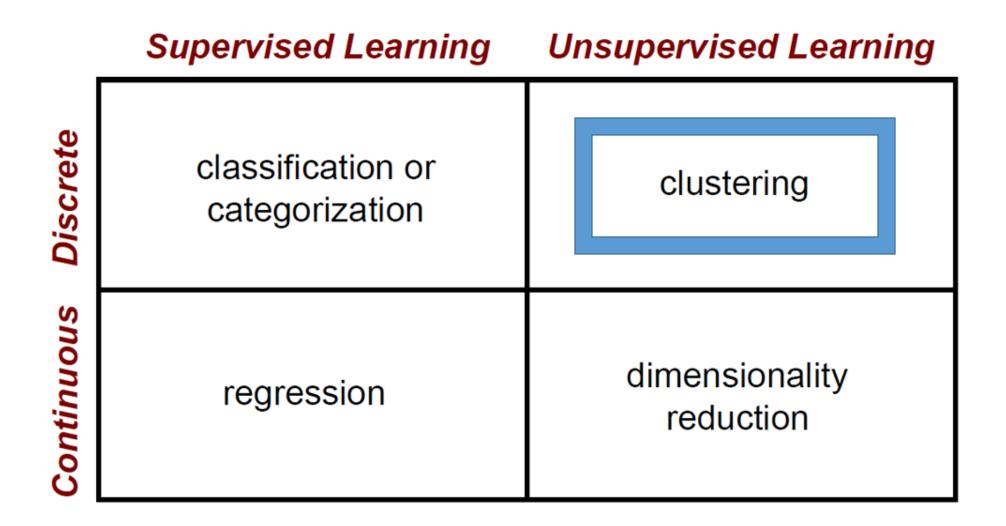
 Data scientists are the key to realizing the opportunities presented by big data. They bring structure to it, find compelling patterns in it, and advise executives on the implications for products, processes, and decisions



#### Concentration in Data Science

- Mathematics and Applied Mathematics
- Applied Statistics/Data Analysis
- Solid Programming Skills (R, Python, Julia, SQL)
- Data Mining
- Data Base Storage and Management
- Machine Learning and discovery

# Machine Learning Problems



#### COMPLEMENTARIES AND DIFFERENCES

 Statistical analysis outputs: p-values, standard errors, regression models, principal components, discriminant score functions, ANOVA tables, control charts,

descriptive statistics etc...

 translate statistical results into relevant information, careful formulation of findings is required

Data sources. Mining Machine **Statistics** Learning

An automated process used to discover novel, valid, useful and potentially interesting knowledge from large data sources.

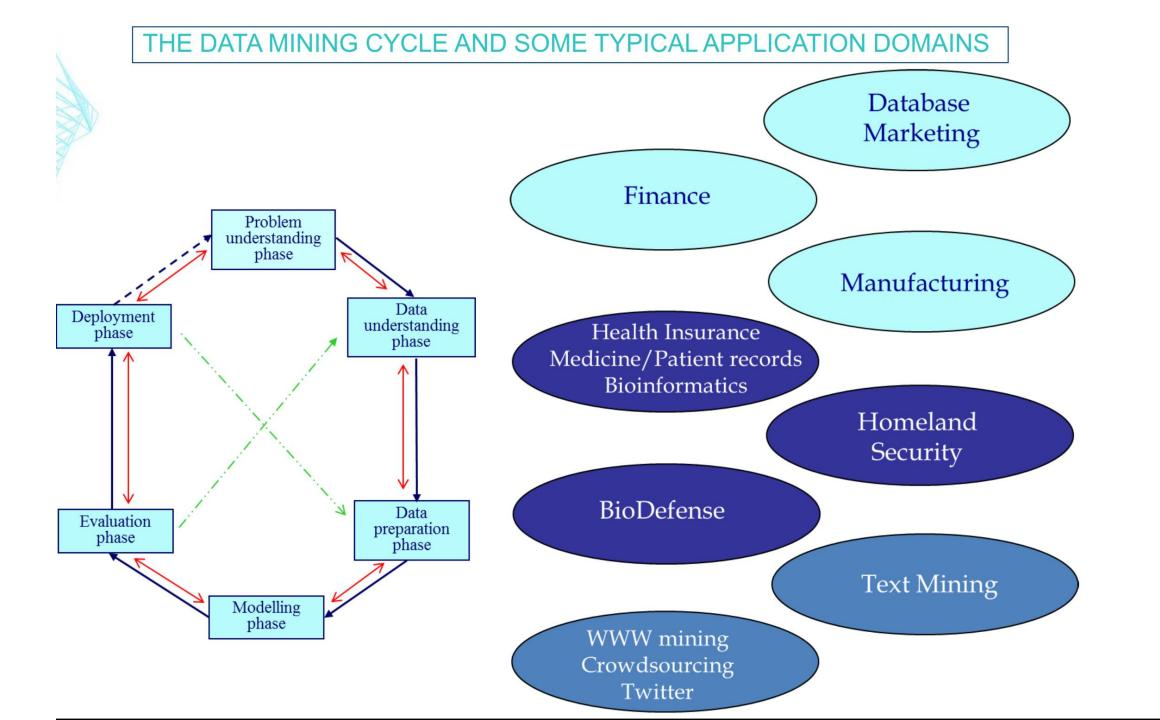
- Deals with representation and generalization
- Representation of data instances and functions evaluated on these instances
- Generalization is the property that the system will perform well on unseen instances

# An Example of Machine Learning: Google's Self-Driving Car



## COMPLEMENTARIES AND DIFFERENCES

Type of Method	Statistics	Machine Learning	Data Mining
			Mixed Types between
Descriptive Methods	Statistical Methods	Rule format based	Stat&ML
	p-values	Decision trees	
	Standard errors		
Clustering	Partitioning Clustering	Conceptual Clustering	All Types
	Hierarchical Clustering	Rule-Based Clustering	
Classification	Discriminat function	Neural nets	Mixed types
	K-NN classifier	Rule-based classifier	
	CART decision tree	Case-based reasoning	
		Decision tree induction	
Regression	Regression Methods	Regression Methods	Regression Methods
Association Rules		Association rule methods	Association rule methods
		Tree Representation	Tree Representation
Visualizations	Dendrogram	Visualization	Visualization



## Optimization algorithms

